

CAPTIVATE

Saturate each room with elegance and your individual style, so you can relish the appeal of a room that reflects you.

MAKE IT YOURS

Endless customization options, from colors to configurations, mean - if you can dream it, we can build it

QUALITY

The highest quality materials hand crafted to order with attention to detail in every piece.

Preferred Standard Features

Karman has been building a traditional face frame cabinet for nearly 60 years in Salt Lake City. We have always stuck to the idea of when in doubt, overbuild it. That is why you will see our starting point begin with Soft Close integration, Galvanized Steel Corner Braces and no plastic in our Preferred Line of Cabinetry.

Frame

Galvanized Steel Corner Braces

Metal Shelf Pins No plastic used in construction features

Face Frame - 3/4" Solid Hardwood. Castle pocket screwed and glued

Ends - 1/2" Thick Industrial Grade Furniture Core, Maple Grain Hot Pressed Laminated Sheet Material, Interior and Exterior

Tops & Bottoms - 1/2" Thick Industrial Grade Furniture Core, Maple Grain Hot Pressed Laminated Sheet Material, Interior and Exterior

Backs - 1/2" Thick Industrial Grade Furniture Core, Maple Grain Hot Pressed Laminated Sheet Material, Interior

Fully Adjustable Shelves

Fully Adjustable, 3/4" Thick Industrial Grade Furniture Core, Maple Grain Hot Pressed Laminated Sheet Material Both Sides with Matching Front Edge Material, Full Depth

Hinges

6 way adjustable, soft close

Solid Hardwood Drawers

Four-sided 5/8", Dovetail joined Solid Hardwood

Mounted on Full Extension, Soft Close, 100 lb. capacity drawer guides

Finish

Durable Catalyzed Conversion Varnish

Paint

Catalyzed process where pigmented primers and topcoats are chemically bonded to the paint layers

Preferred Upgrade Options

All Plywood Construction

Ends, Tops, Bottoms, Backs, Shelving all Upgraded to Plywood Construction with Natural Wood Veneer Interior and Exterior.

Designer Drawers & Rollouts

These gorgeous solid dovetail sculpted boxes add a unique look. Hand crafted drawer, built, sanded and finished after assembly. Profiled interior roll-out trays have 3-sided sculpting.







Legrabox Metal Drawer & Rollouts

Stunning Blum drawer boxes are a bold contemporary option. Optional Tip-On Blum Motion Available.





Drawer Front Upgrades







5-PIECE FRONTS

1" THICK MARCEL FRONTS

TRINITY FRONTS

 $Decorative \ Laminate \ Veneer, High\ Gloss\ Acrylic,\ Ultra\ Matte\ Acrylic\ \&\ ION\ all\ have\ specific\ construction\ features.\ Please\ see\ your\ designer\ for\ details.$

Inset Cabinetry

Choose from 6 attractive inset framing options to create a truly impactful kitchen.



Flush

Standard inset style where the door sits even with a square frame.





Sculpted Chamfer

1" thick frame with 45° beveled profile added around the inner frame edge.





Beaded Inset

1/4" rounded bead added around the inner frame edge.





Sculpted Ogee

1" thick frame with Ogee profile added around the inner frame edges.





Beaded Inset

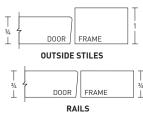
3/8" rounded bead added around the inner frame edge.





Stepped Inset

The frame is built with 1" thick sides and 3/4" thick horizontal members.





Traditional

Where functionality and elegance meet, the Traditional styled kitchen is still today's most popular design, pulling in timeless design elements with classic details.



Albany F

Maple / Natural

Brown Antique Glaze



Arlington © Alder / Cocoa



Augusta B
Cherry / Java



Bridgeport © Cherry / Spice Brown Hightlight Glaze



Davenport ©
Paint Grade / Olive
Black Highlight Glaze



Harvest ©
Rustic Alder / Obsidian



Highland © Maple / Cocoa



Lyptus / Cocoa Brown Highlight Glaze



Monarch (F)
Maple / Spice
Brown Antique Glaze



Norwich © Paint Grade / Smoke



Pembroke D
Oak/Salem



Redington © Cherry / Obsidian

Traditional













Rustic Oak / Spice

Cherry / Natural Black Antique Glaze







Madison D Paint Grade / White Dove



Rustic Oak / Honey



Savannah D Rustic Alder / Salem Brown Antique Glaze

Staffordshire (F) Cherry / Natural Brown Antique Glaze

Winston (E) Cherry / Spice Black Antique Glaze

Shaker

Inspired by function first, clean lines. The workmanship of shaker inspired doors are very popular in design trends of today



Colony © Maple / Greystone



Craftsman (B)
Alder/Spice



Dakota © Walnut / Spice Black Antique Glaze



Mission © Alder / Spice Brown Antique Glaze



Prairie A
Cherry / Salem
Black Antique Glaze



Shaker B
Cherry/Honey



Shaker Cottage © Maple / Natural



Tissot D Alder/Shale



Transitional

Transitional cabinets provide a balance between strong traditional style doors and clean lined modern door styles.



Paint Grade/Super White

Belmont ©
Rustic Alder / Spice
Black Highlight Glaze



Breckenridge D Rustic Cherry / Kodiak



Camden © Maple/Shale



Catalina D Maple / Java



Hawthorne © Rustic Maple / Sage



Mesa ©
Alder/Limestone



Milan D

Maple / Obsidian

Black Antique Glaze



Monterey (F) Hickory / Kodiak



Newport D

1/4" Sawn Oak / Greystone

Transitional



Chesapeake © Maple / Greystone Black Antique Glaze



Chesterfield © Cherry / Cocoa Black Highlight Glaze



Coronado © Alder / Umber



Durango D Red Birch / Natural



Estate B
Hickory/Spice



Santiago (E) Alder / Natural Brown Antique Glaze



Sedona © Rustic Maple / Ecru



Sheffield (E)
Cherry / Spice
Brown Highlight Glaze




Tucson (F) Cherry / Java



Woodridge (F) Cherry / Spice Black Antique Glaze







Contemporary

Walking a fine line between utilitarian and modern cabinetry, a contemporary design style is all about open spaces and clean lines. Contemporary cabinets rely on sleek, smooth and polished surfaces to create a modern level of elegance.



Aurora Centerpanel option shown: Wenge Walnut / Natural



Metro (F) Rift White Oak / Cocoa



Nova \digamma Rift White Oak / Natural



Richmond © Maple / Salem



Seville B Maple / Spice



Rift White Oak/ CFR 22-01





Rift White Oak / CFR 20-05

Aluminum Door Styles

Aluminum frame doors turn any kitchen into a dynamic showplace of style, color, and texture. Doors and hardware come in a myriad of styles and finishes. We also offer a broad range of textured, back-painted or opaque glass or decorative architectural inserts for a personal touch. A perfect complement to european-styled cabinets.






Cabinet Inserts

Glass



Architectural Resin



Back Painted Glass



Metallic





Solid hardwood products are shaped by natural forces and may display a variety of character markings and colors. Color variation is influenced by moisture, exposure to sunlight and mineral content of the soil. Grain patterns are affected by changes in climate, growth rate, damage, as well as soil conditions.


Each wood Species has unique features such as density, colors and grain patterns.













Finish Enhancements

Utilize Karman's enhancement program to provide your cabinetry with an "aged look".

Distressing



Includes random dents, nicks, rasp marks, worm-holing, bird-pecking and sanded or uneven edges.



Natural wear simulated by sanding edges and corners after paint finish has been applied.



Heavy distressing, corner rub-through, and glazing combine for a rich, well-loved appearance.*

Sanding



Subtle effect created by sanding the outside and detail edges of painted doors to expose the wood below.



Simulated brush strokes are achieved via light sanding of the paint along the grain prior to glazing.*



Simulated brush strokes are achieved via heavy sanding of the paint along the grain prior to glazing.*



A special brown glaze, accents, and sand-through are applied to a painted finish

Glazing



Hand-applied technique adds a hightlight to door details with a thin line.



Glaze is wiped on and off, leaving lingering glaze in the open grain and details of the door. *

^{*}The underlying color will be altered when the glaze is applied to the surface

Paint Colors


Our Standard paint selections have been carefully chosen to match the more popular trends in color today. Our paint-grade Maple and pigmented conversion varnish top-coat technology combine to assure a smooth consistent finish. We also offer two flexible color customization programs to help you go beyond the norm and become your own color trendsetter.

Standard Paint Colors




Classic Select Program

Karman offers a flexible Classic Select paint program using the Benjamin Moore Classic Color chip deck. Choose from any of the more than 1,800 available colors. You are sure to find one that achieves the look of your dreams.



Custom Finish Program

Getting just the right feel in your home design is not always that simple, and truly customized finishes are not easily found. This program allows the flexibility to modify current finishes or to submit samples and swatches for consideration of color matching in either stain or paint. Wanting to match a particular stain or favorite finish technique? Your Karman Dealer can help make it happen.



KARMAN

6000 South Stratler Street Salt Lake City, Utah 84107

cabinetrybykarman.com

Cabinetry By Karman © 2020; All Rights Reserved